MODEL: LL-SPL-PAG-WBA



## 35\* Lumens

## SOLAR PAGODA LITE

The Solar Pagoda Piling Light provides the classic Florida dock appearance without electrical wires. A super bright LED illuminates the fixture to provide a soft, ambient glow that is not blinding at eye level.

Our new patented magnet technology allows a quick change of LED intensity for adjustment of the 7-brightness settings. Fast and simple brightness setting for seasonal weather conditions. Available in white powder coat finish with White, Blue or Amber LED.

LIGHT CHARACTERISTICS	
Light Source	2-Ultra-High intensity Cree XBD LED (White/Amber/Blue)
Lumens output	3/7/12/17/23/28/35 *Varies with Color & Power / Brightness Settings
Available LED Colors	White, Amber & Blue
Light Mode Options	Constant
Visible Range	0.1-0.5 Nautical Mile *Varies with LED color & Brightness Settings
Horizontal Output (degrees)	360°
Vertical Divergence (degrees)	100-180° Various with Mounting
LED Life Expectancy (hours)	> 100,000 hrs
ELECTRICAL CHARACTERISTICS	
Circuit Protection	Integrated
Nominal Voltage (v)	3.2v
Autonomy (hours)	6-24hrs *On full Charge * Varies With Brightness Settings & Conditions
Temperature Range	14 to 158° Fahrenheit
SOLAR CHARACTERISTICS	
Solar Module Type	Multicrystalline or Monocrystalline
Power (watts)	0.6w
Solar Module Efficiency (%)	16-17%
POWER SUPPLY	
Battery Type	High Capacity LiFePo4 18500 1000mA
Battery Size	18500
Battery Capacity (mAh)	1000mA
Nominal Voltage (v)	3.2v
Battery Service Life	1-3 years (Varies with local Environment)
Battery Service Access	Yes: User Changeable / Replaceable
PHYSICAL CHARACTERISTICS	
Body Material	Marine Grade Aluminum + Powder Coat
Lens Material	UV-Stabilized Polycarbonate
External Lens Design	NA
Internal Lens design	NA
Waterproof Rating	IP 68
Mounting	Fits on Pilings or flat surfaces 5" diameter and Larger
Height	9.75"
Width / Diameter	10"
Weight	4.0 lbs
OPTIONS	
Custom Options, Sizes, & Colors	Please Contact
Custom Hardware & Mounting	Please Contact

\* Information subject to change without notice



**Lake Lite Inc.** 100 Industrial Dr. Avilla, IN 46710

Phone: 260-918-2758 E-mail: sales@lakelite.com Web: www.lakelite.com



MODEL: LL-SPL-PAG-WBA



**Caution! When plugging battery connectors STOP** together, align notches before connecting both connectors. Failure to do so could result in permanent damage to the light.

### **Battery Information**

### LiFePo4 Type Battery:

### Volts: 3.2v Cell Size: 18500 Capacity: 1000mA

**DO NOT USE:** standard 1.2v NiMh or NiCd type Rechargeable batteries, or they will be damaged!



### **BATTERY MAINTENANCE & STORAGE**

For prolonged storage when NOT using or storing the product please follow these procedures.

- 1. Charge Batteries inside product on sunny day
  - 2. Before Nightfall Disconnect the battery from the product
  - 3. Store Battery and Product in warm/dry location.
  - 4. Note: Batteries can be damaged from sub-zero temperatures when not in use.
  - 5. Note: Batteries will be fully depleted and damaged if not disconnected before long term storage.



CAUTION: PLEASE KEEP OUR ENVIORNMENT CLEAN! BATTERIES MUST BE RECYCLED OR DISPOSED OF PROPERLY.

### Mounting Hardware Suggestions – Not Included

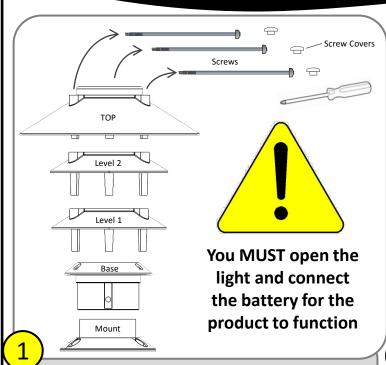
Mount Type	Hardware	Stainless Steel Recommended
No Through Hole	Screws x Desired Length	
No Through Hole	Lag Bolts & Washers x Desired Length	
Through Hole	Bolts + Nuts + Washers x Desired Length	



Lake Lite Inc. 100 Industrial Dr. Avilla, IN 46710

Phone: 260-918-2758 E-mail: sales@lakelite.com www.lakelite.com Web:

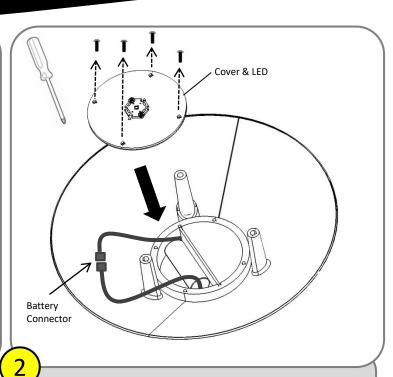
**MODEL: LL-SPL-PAG-WBA** 



Use a screwdriver to separate your light fixture. The battery is **NOT** connected when shipped. You must connect battery for the product to function.

Power Setting	* Run Times	
100%	6-8 hrs	
80%	7-9 hrs	
65%	10-12 hrs	
50%	13-14 hrs	
35%	15-17hrs	
20%	17-22 hrs	
OFF	OFF	
Holding for 5-seconds	Changes LED color	

\* Note: Run times will vary significantly based on; Seasonal Sun Angle, Sun Exposure, Geographic Location, Shading, Installed Location/Position, Battery Condition, Brightness Setting, etc... The following run times should only be used as a general reference and are not guaranteed. Consider your local environment.



Use screwdriver to remove cover. Connect Battery & LED. Tuck wires neatly so they do not obstruct battery cover lip Reassemble battery cover and tighten securely.

#### CHANGING BRIGHTNESS LEVELS

Wave the magnet over the solar panel at night until you find the activation area which changes the brightness level.

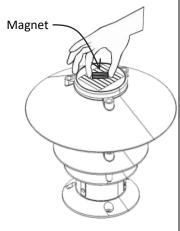
Make a quick up & down motion over this area to change between brightness levels and OFF.

**NOTE:** moving too slowly may activate the magnet switch multiple times going through multiple levels at once. A quick motion will help!

#### CHANGING LED COLORS

Hold the magnet over the activation area for 5 seconds until the LED color changes

#### NEW MAGNET SWITCH OPERATION



Change brightness/power level at night by waving the magnet over the solar panel

Holding the magnet for 5-seconds in the activation area will change to the next LED color. You may then change between brightness/power levels on that LED color.

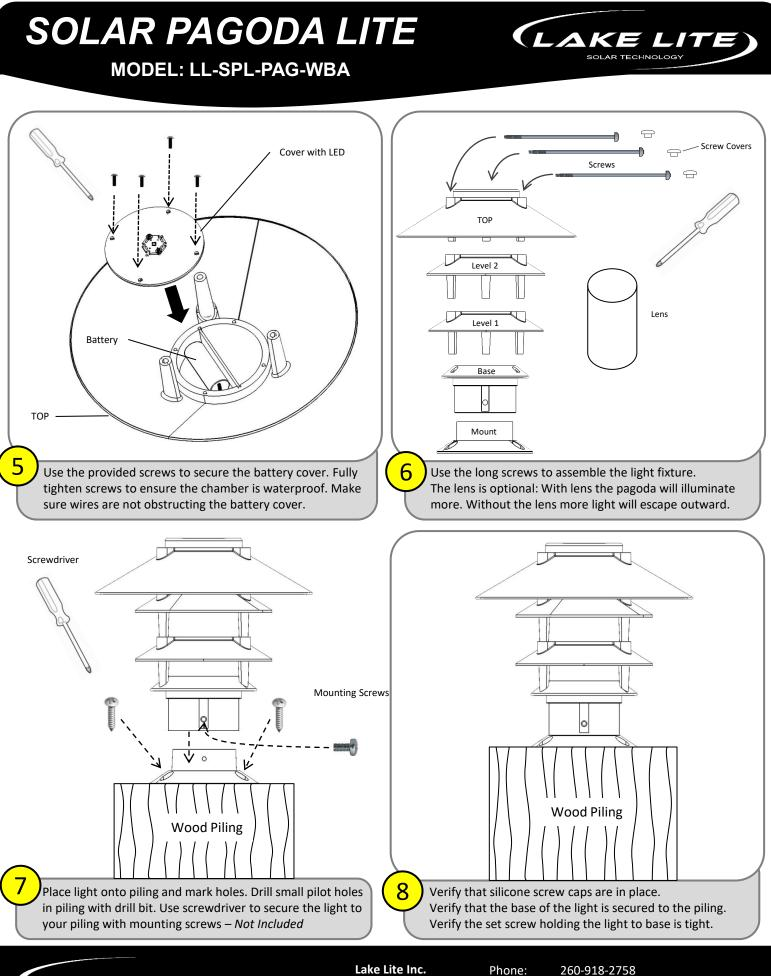


3

**Lake Lite Inc.** 100 Industrial Dr. Avilla, IN 467<u>10</u>

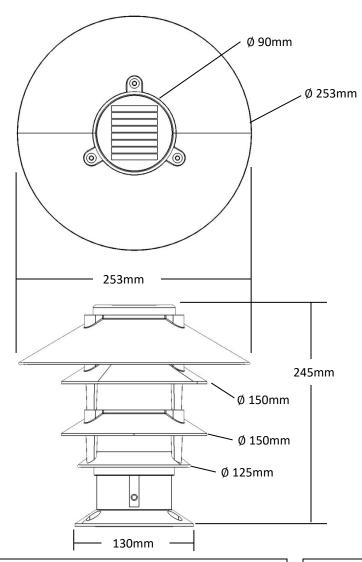
4

Phone: 260-918-2758 E-mail: sales@lakelite.com Web: www.lakelite.com



Lake Lite Inc. 100 Industrial Dr. Avilla, IN 46710 Phone: 260-918-2758 E-mail: sales@lakelite.com Web: www.lakelite.com

#### MODEL: LL-SPL-PAG-WBA



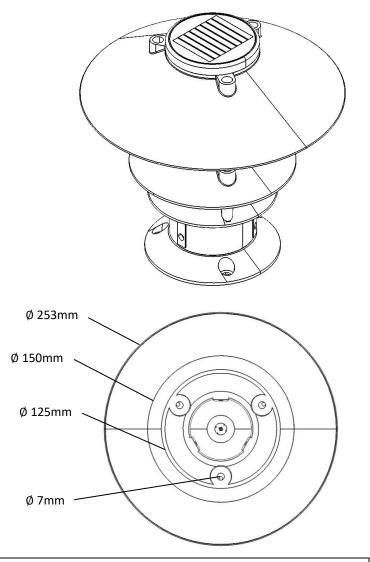


Please fill out and affix proper postage and return this owner registration card within 10 days to ensure that your new Solar Pagoda Lite is covered by the limited warranty.

Purchaser's Name	<u> </u>	
Address		
State	Zip	
Purchase Date:	Number of Lights:	
Where Purchased (Store Name):		
Model No.	LL-SPL-PAG-WBA	
UPC No.	Varies On Different	
Models		
Lake Lite Inc.		
100 Industrial Dr. Avilla, IN 46710		



**Lake Lite Inc.** 100 Industrial Dr. Avilla, IN 46710 Phone: 260-918-2758 E-mail: sales@lakelite.com Web: www.lakelite.com



#### Lake Lite Inc. 1-Year Limited Warranty

The retailer warrants the Solar Light to be free from defects in workmanship and material present at time of shipment from the factory for a period of one year after the date of purchase by the original purchaser. We agree to correct such defects without charge or at our option replace with a comparable or superior model if the product is returned to the retailer. To obtain warranty service, you must present a copy of the receipt as proof of purchase. All costs of removing and reinstalling the product are your responsibility. Damage to any part such as by accident or misuse or improper installation or by affixing any accessories, is not covered by this warranty. There is no other express warranty. The retailer hereby disclaims any and all warranties, including but not limited to, those of merchantability and fitness for a particular purpose to the extent permitted by law. The duration of any implied warranty, which cannot be disclaimed, is limited to the time period as specified in the express warranty. Some states do no allow limitation on how long an implied warranty lasts, so the above limitation may not apply to you. The retailer shall not be liable for incidental, consequential, or special damages arising out of or in connection with product use or performance except as may otherwise be accorded by law. Some states do not allow the exclusion of incidental or consequential damage, so the above exclusion or limitation may apply to you. This warranty gives specific legal rights, and you may also have other rights, which vary from state to state. This warranty supersedes all prior warranties.

(LAKE LITE SOLAR TECHNOLOGY

#### Dimensions = mm